EMI-RFI Filters LF Metal Box Single-Phase & Three-Phase Filters



Overview

The KEMET LF metal box filters cover single-phase or three-phase requirements with a wide variety of characteristics. These filters are optimized for conduction noise. Their input/output terminals are screw type or lead wire type.

Applications

- Industrial equipment
- Machine tool
- Inverters

Benefits

- Single-phase or three-phase 250 VAC
- Current range from 2 to 60 A
- Operating temperature range from -25°C to +55°C (with some exceptions at -20°C to 45°C and -20°C to +55°C)
- UL approved versions available
- RoHS compliant

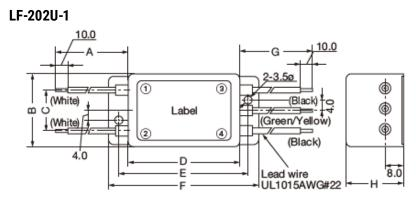


Part Number System

LF-	2	02	U		-1
Series	Phase	Rated Current (A)	Approval	Specification	Internal Management Code
LF	2 = Single-phase 3 = Three-phase	0x = 0x A xx = xx A	Blank = No approvals U = UL approved Note: With exceptions, see Table 1 for details	Blank = Standard N = Double common choke P = Hi pot 2,000 V for single-phase	-F -1 -9

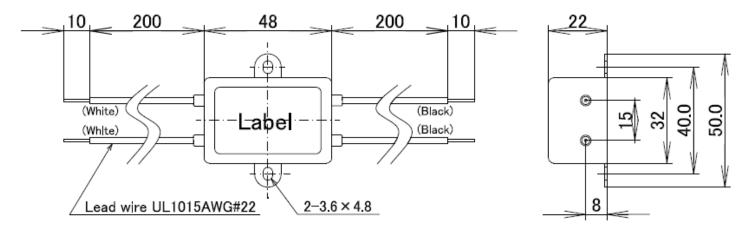


Dimensions – Millimeters



Α	В	С	D	E	F	G	Н
200	32	17	48	56	64	200	25

LF-202-9

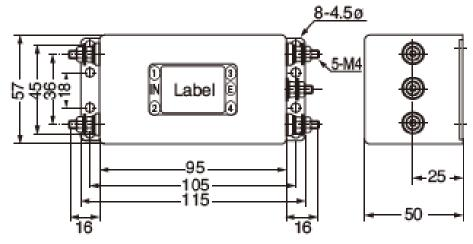






Dimensions – Millimeters cont.

LF-210, LF-210N, LF-215N

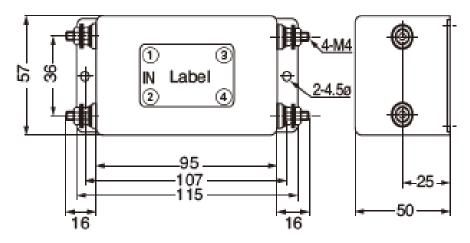


Recommended torque (N-m) maximum

• Line terminal (M4: 0.78)

• Earth terminal (M4: 1.18)

LF-215F, LF-215U

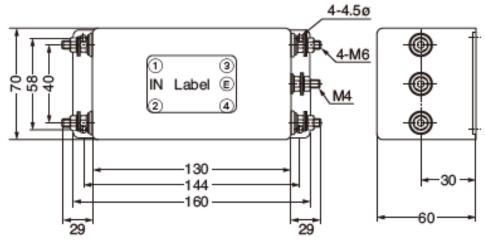


Recommended torque (N-m) maximum • Line terminal (M4: 0.78)



Dimensions – Millimeters cont.

LF-220N, LF-230N

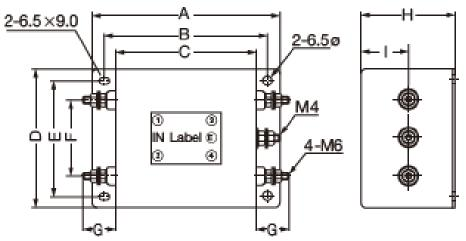


Recommended torque (N-m) maximum

• Line terminal (M6: 1.18)

• Earth terminal (M4: 1.18)

LF-240, LF-240P, LF-250, LF-250P



Recommended torque (N-m) maximum

• Line terminal (M6: 1.18)

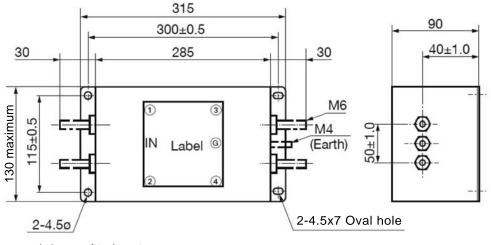
• Earth terminal (M4: 1.18)

Part Number	Α	В	C	D	E	F	G	Н	1
LF-240	010	100	170	100	100			75	40
LF-240P	210	190	170	120	100	60	29	75	40
LF-250	0.40	000	000	00	70	40			4.0
LF-250P	240	220	200	90	70	40	30	80	40



Dimensions – Millimeters cont.

LF-260N

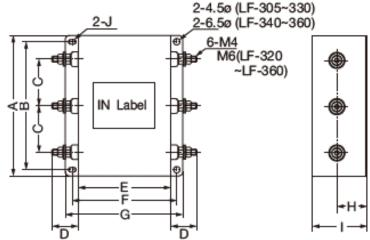


Recommended torque (N-m) maximum

• Line terminal (M6: 1.18)

• Earth terminal (M4: 1.18)

LF-305, LF-310, LF-315, LF-320, LF-330, LF-340



Recommended torque (N-m) maximum • Line terminal (M6: 1.18)

Part Number	Α	В	С	D	E	F	G	Н	Ξ.	J
LF-305	120	110	40		80	95	110	25	45	
LF-310				25						
LF-315		170	60		100	105	150	05		4.5x7
LF-320	180	170	60		120	135	150	35	65	
LF-330				29						
LF-340		160	50	30	200	220	240	40	80	6.5x9

EMI-RFI Filters - LF Metal Box Single-Phase & Three-Phase Filters



Environmental Compliance

KEMET LF EMI-RFI Filters comply with EU RoHS Directive 2011/65/EU and (EU) 2015/863. Products that fall under the exemptions listed in below table are also included.



Part Number	RoHS Compliant	RoHS Exemption Code
LF-202U-1	Yes	No
LF-202-9	Yes	No
LF-210	Yes	6(c)
LF-210N	Yes	6(c) and 7(c)-I
LF-215N	Yes	6(c) and 7(c)-I
LF-215F	Yes	6(c)
LF-215U	Yes	6(c)
LF-220N	Yes	6(c) and 7(c)-I
LF-230N	Yes	6(c) and 7(c)-I
LF-240	Yes	6(c)
LF-240P	Yes	6(c)
LF-250	Yes	6(c)
LF-250P	Yes	6(c)
LF-260N	Yes	6(c) and 7(c)-I
LF-305	Yes	6(c)
LF-310	Yes	6(c)
LF-315	Yes	6(c)
LF-320	Yes	6(c)
LF-330	Yes	6(c)
LF-340	Yes	6(c)

Code	Exemption
6(c)	Copper alloy containing up to 4% lead by weight
7(c)-I	Electrical and electronic components containing lead in a glass or ceramic other than dielectric ceramic in capacitors, e.g. piezoelectronic devices, or in a glass or ceramic matrix compound



EMI-RFI Filters - LF Metal Box Single-Phase & Three-Phase Filters



Approvals

Certification Body	File Number	Part Number
UL	E59551	LF-202U-1, LF-210, LF-215U and LF-310

Performance Characteristics

Item	Performance Characteristics
Rated Voltage	250 V
Rated Current Range	2 - 60 A
Withstanding Voltage	1,500 VAC (1 minute, line to ground) except LF-xxxP: 2,000 VAC (1 minute, line to ground)
Insulation Resistance	300 $M\Omega$ minimum at 500 VDC (1 minute, line to ground)
Leakage Current Range	0.005 – 1.000 mA maximum at 250 V/60 Hz
Input/Output Terminal Type	Screw and Lead Wire
Operating Temperature Range	-25°C to +55°C (not including self temperature rise) (with some exceptions at -20°C to 45°C and -20°C to +55°C)

Table 1 – Ratings & Part Number Reference

Part Number	Phase	Rated Voltage AC (V)	Rated Current AC (A)	DC Available	Leakage Current at 250 V/60 Hz (mA) Maximum	Temperature Rise (K) Maximum	Operating Temperature Range	Terminal Type	Approval	Weight (g)
LF-202U-1	Single-phase	250	2	Yes	1.000	30	-20°C to +55°C	Lead wire	UL	95
LF-202-9	Single-phase	250	2	Yes	0.005	30	-25°C to +55°C	Lead wire		50
LF-210	Single-phase	250	10	Yes	1.000	30	-20°C to +55°C	Screw	UL	590
LF-210N	Single-phase	250	10	Yes	1.000	30	-20°C to +55°C	Screw		650
LF-215N	Single-phase	250	15	Yes	1.000	30	-20°C to +55°C	Screw		650
LF-215F	Single-phase	250	15	Yes	1.000	30	-20°C to +55°C	Screw		650
LF-215U	Single-phase	250	15	Yes	1.000	30	-20°C to +55°C	Screw	UL	620
LF-220N	Single-phase	250	20	Yes	1.000	30	-20°C to +55°C	Screw		1,200
LF-230N	Single-phase	250	30	Yes	1.000	30	-20°C to +55°C	Screw		1,200
LF-240	Single-phase	250	40	Yes	1.000	40	-20°C to +45°C	Screw		3,200
LF-240P	Single-phase	250	40	Yes	1.000	40	-20°C to +45°C	Screw		3,200
LF-250	Single-phase	250	50	Yes	1.000	40	-20°C to +45°C	Screw		4,000
LF-250P	Single-phase	250	50	Yes	1.000	40	-20°C to +45°C	Screw		4,000
LF-260N	Single-phase	250	60	Yes	1.000	30	-20°C to +55°C	Screw		6,500
LF-305	Three-phase	250	5	No	1.000	30	-20°C to +55°C	Screw		650
LF-310	Three-phase	250	10	No	1.000	30	-20°C to +55°C	Screw	UL	1,900
LF-315	Three-phase	250	15	No	1.000	30	-20°C to +55°C	Screw		1,900
LF-320	Three-phase	250	20	No	1.000	30	-20°C to +55°C	Screw		2,300
LF-330	Three-phase	250	30	No	1.000	30	-20°C to +55°C	Screw		2,400
LF-340	Three-phase	250	40	No	1.000	40	-20°C to +45°C	Screw		5,300

EMI-RFI Filters - LF Metal Box Single-Phase & Three-Phase Filters

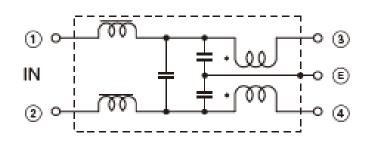


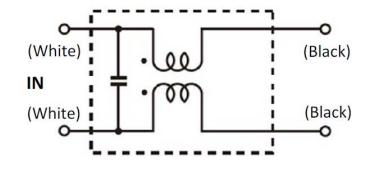
Circuit Diagram

LF-202U-1

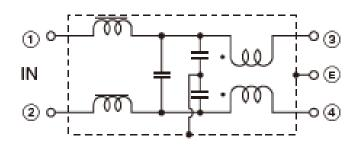
LF-210

LF-202-9





LF-210N, LF-215N, LF-220N, LF-230N





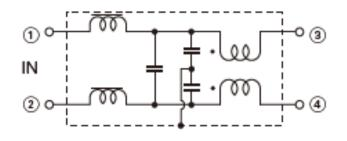
EMI-RFI Filters – LF Metal Box Single-Phase & Three-Phase Filters

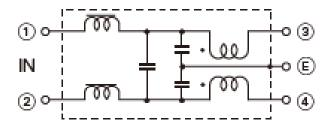


Circuit Diagram cont.

LF-215F, LF-215U

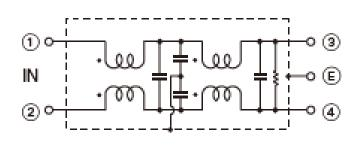
LF-240, LF-240P, LF-250, LF-250P

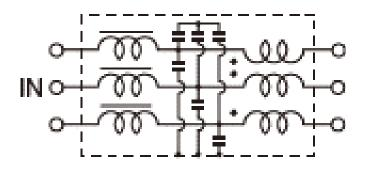




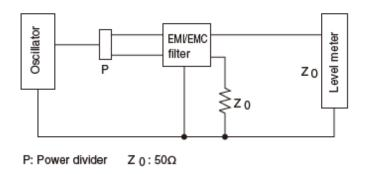
LF-260N

LF-305, LF-310, LF-315, LF-320, LF-330, LF-340





Measuring Circuit - Common Mode



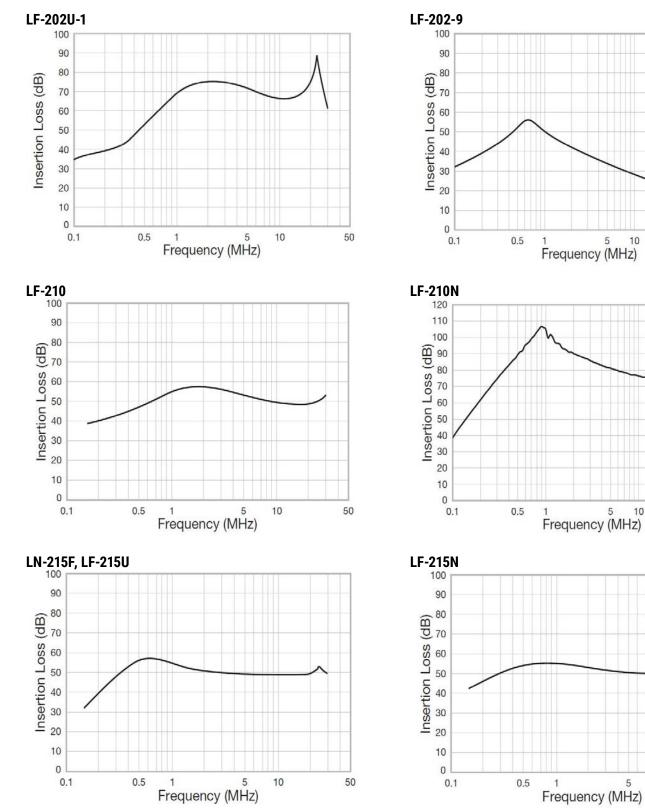
EMI-RFI Filters - LF Metal Box Single-Phase & Three-Phase Filters



50 100

50 100

Attenuation (Static Characteristics)



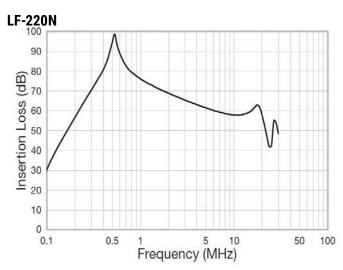
50

10

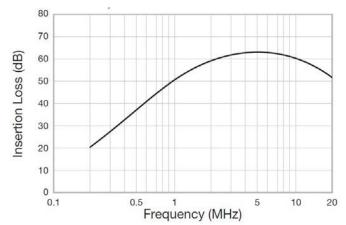
EMI-RFI Filters - LF Metal Box Single-Phase & Three-Phase Filters

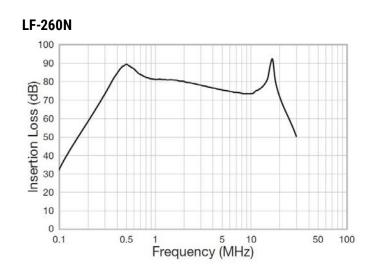


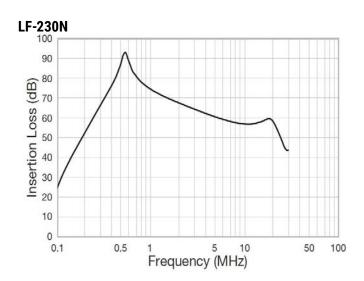
Attenuation (Static Characteristics) cont.



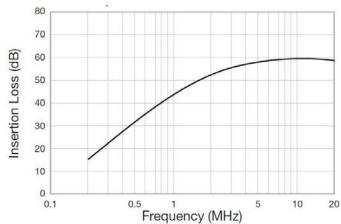


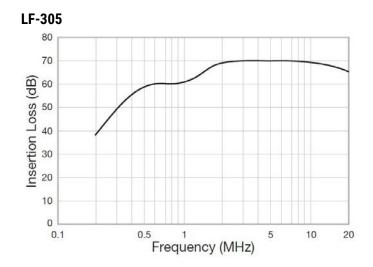








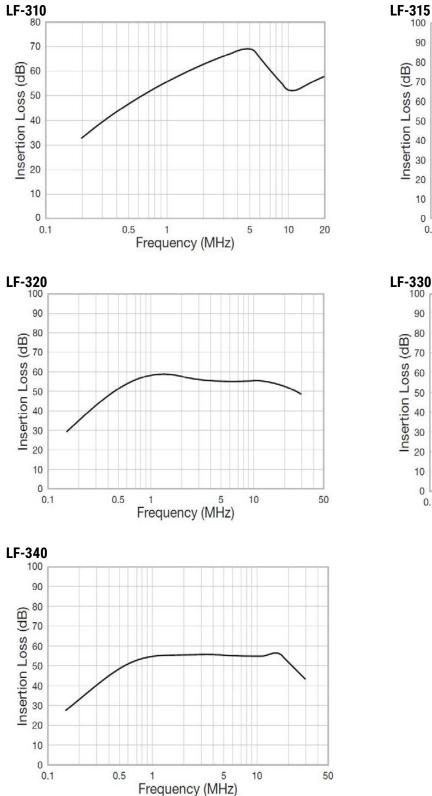


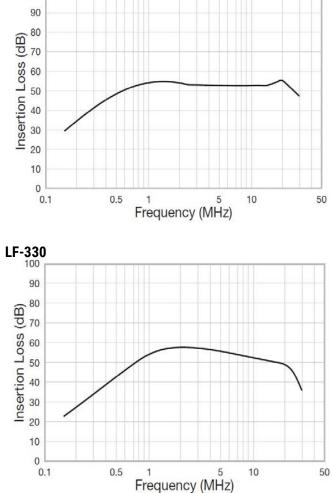


EMI-RFI Filters - LF Metal Box Single-Phase & Three-Phase Filters



Attenuation (Static Characteristics) cont.









Packaging

Part Type	Packaging Type	Pieces per Box
LF-202U-1		10
LF-202-9		10
LF-210	_	
LF-210N		15
LF-215N		
LF-215F		5
LF-215U		15
LF-220N		10
LF-230N	1	12
LF-240	Тточ	
LF-240P	— Tray	5
LF-250		5
LF-250P	_	
LF-260N		2
LF-305		16
LF-310]	
LF-315]	7
LF-320		/
LF-330]	
LF-340	1	3

Handling Precautions

Precautions for product storage

EMI-RFI Filters should be stored in normal working environments. While the filters themselves are quite robust in other environments, solderability will be degraded by exposure to high temperatures, high humidity, corrosive atmospheres, and long term storage.

KEMET recommends that maximum storage temperature not exceed 40°C and maximum storage humidity not exceed 70% relative humidity and atmospheres should be free of chlorine and sulfur bearing compounds. Temperature fluctuations should be minimized to avoid condensation on the parts. Also, avoid storage near strong magnetic fields as this might magnetize the product.

For the parts LF-202U-1 and LF-202-9, for optimized solderability on their lead wires, their stock should be used promptly, preferably within 6 months of receipt. For the other parts, having screw terminals, their stock should be used preferably within 12 months of receipt.

BSOLFTF EMI-RFI Filters – LF Metal Box Single-Phase & Three-Phase Filters





KEMET Electronics Corporation Sales Offices

For a complete list of our global sales offices, please visit www.kemet.com/sales.

Disclaimer

YAGEO Corporation and its affiliates do not recommend the use of commercial or automotive grade products for high reliability applications or manned space flight.

All product specifications, statements, information and data (collectively, the "Information") in this datasheet are subject to change. The customer is responsible for checking and verifying the extent to which the Information contained in this publication is applicable to an order at the time the order is placed. All Information given herein is believed to be accurate and reliable, but it is presented without guarantee, warranty, or responsibility of any kind, expressed or implied.

Statements of suitability for certain applications are based on KEMET Electronics Corporation's ("KEMET") knowledge of typical operating conditions for such applications, but are not intended to constitute - and KEMET specifically disclaims - any warranty concerning suitability for a specific customer application or use. The Information is intended for use only by customers who have the requisite experience and capability to determine the correct products for their application. Any technical advice inferred from this Information or otherwise provided by KEMET with reference to the use of KEMET's products is given gratis, and KEMET assumes no obligation or liability for the advice given or results obtained.

Although KEMET designs and manufactures its products to the most stringent guality and safety standards, given the current state of the art, isolated component failures may still occur. Accordingly, customer applications which require a high degree of reliability or safety should employ suitable designs or other safeguards (such as installation of protective circuitry or redundancies) in order to ensure that the failure of an electrical component does not result in a risk of personal injury or property damage.

Although all product-related warnings, cautions and notes must be observed, the customer should not assume that all safety measures are indicated or that other measures may not be required.

When providing KEMET products and technologies contained herein to other countries, the customer must abide by the procedures and provisions stipulated in all applicable export laws and regulations, including without limitation the International Traffic in Arms Regulations (ITAR), the US Export Administration Regulations (EAR) and the Japan Foreign Exchange and Foreign Trade Act.